## **Eastside Timbers Black G01**

Eastside Timbers
Gresham, OR
G01 total strength=1270
attack=6.4 defense=4.07
spr league = Win OYS G01 Div 1 White
notes= Leverkusen

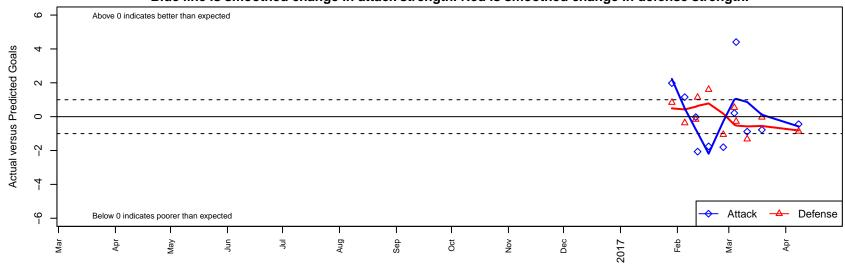
alt names used:

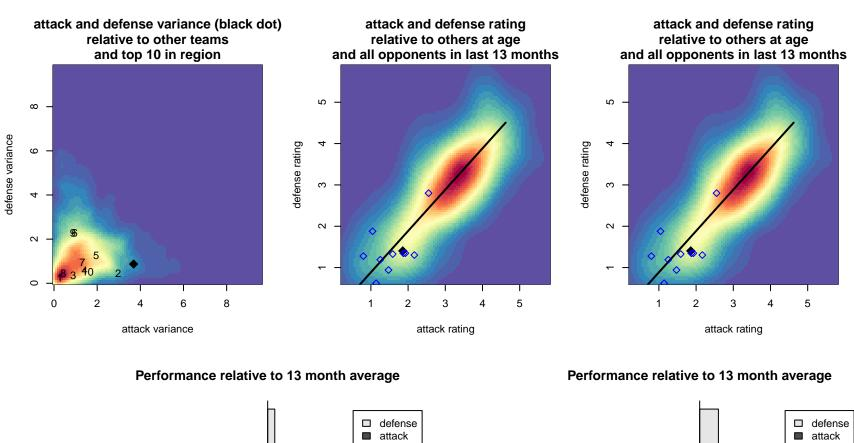
Venues played: 2016 Win OYS G01 Division 1 White 2016 OYS Presidents Cup G01

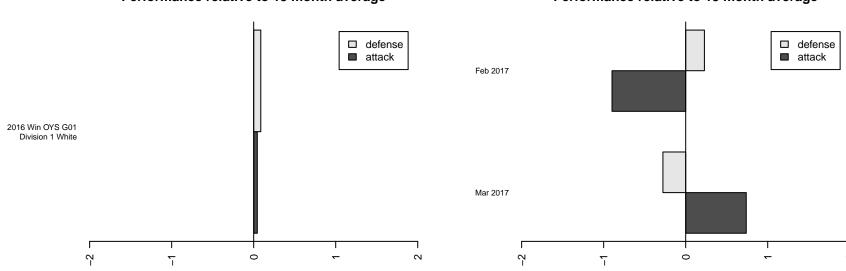
Eastside Timbers Black G01

Dots are actual minus expected GF (blue circles) and GA (red triangles).

Blue line is smoothed change in attack strength. Red is smoothed change in defense strength.

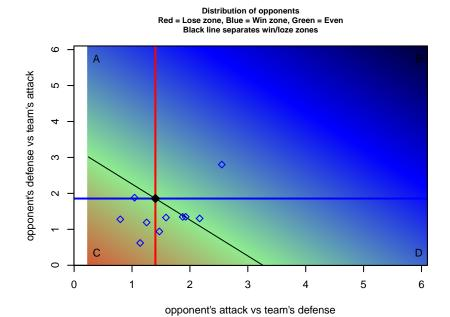






average number of goals per game relative to expected

average number of goals per game relative to expected



olot. A=Neither has attack advantage, B=Opponent has both attack and defense advantage, C=Opponent has both attack and defense disadvantage, D=Both have

date	home		away		venue	pred.home	pred.away
2017-04-08	Crossfire OR Blue II G01	4	Eastside Timbers Black G01	0	2016 OYS Presidents Cup G01	3.13	0.44
2017-03-19	Crossfire OR CUSC Black Eruption G01	1	Eastside Timbers Black G01	1	2016 Win OYS G01 Division 1 White	0.96	1.78
2017-03-11	Washington Timbers White 1 G01	3	Eastside Timbers Black G01	1	2016 Win OYS G01 Division 1 White	1.67	1.88
2017-03-05	Eastside Timbers Black G01	8	4H Hurricanes G01	1	2016 Win OYS G01 Division 1 White	3.59	0.72
2017-03-04	Eastside Timbers Black G01	2	TFA Willamette G01	0	2016 Win OYS G01 Division 1 White	1.79	0.54
2017-02-26	PCU Red 2 G01	3	Eastside Timbers Black G01	0	2016 Win OYS G01 Division 1 White	1.94	1.80
2017-02-18	Pacific FC Force G01	0	Eastside Timbers Black G01	0	2016 Win OYS G01 Division 1 White	1.60	1.75
2017-02-12	Eastside Timbers Black G01	0	PCU Black G01	0	2016 Win OYS G01 Division 1 White	2.07	1.14
2017-02-11	Eastside Timbers Black G01	2	HSC GPS Oregon G01	1	2016 Win OYS G01 Division 1 White	2.02	0.83
2017-02-05	Eastside Timbers Black G01	2	Crossfire OR Blue III G01	1	2016 Win OYS G01 Division 1 White	0.85	0.63
2017-01-29	HSC GPS Oregon G01	0	Eastside Timbers Black G01	4	2016 Win OYS G01 Division 1 White	0.83	2.02